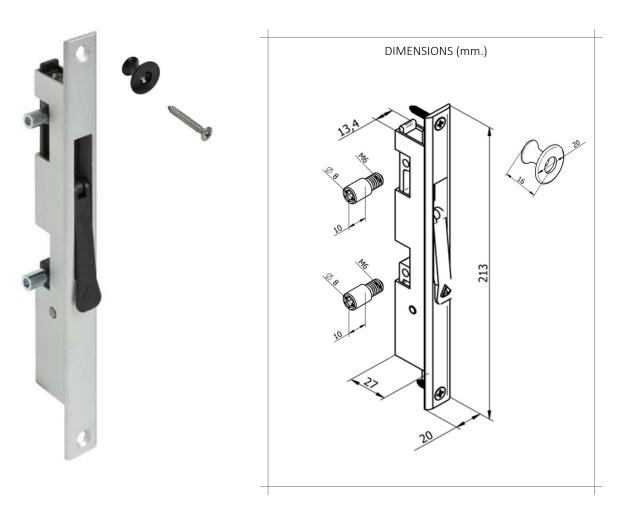
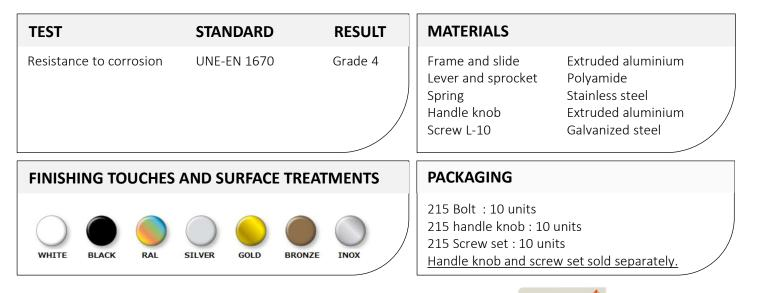
- FITTED DOUBLE-ACTION BOLT FOR FOLDING SYSTEMS.
- ASSEMBLABLE WITH THE HANDLE KNOB 215T.
- 10 mm SHAFT. FOR FOLDING SYSTEMS AND EXTERNAL OPENING SYSTEMS.

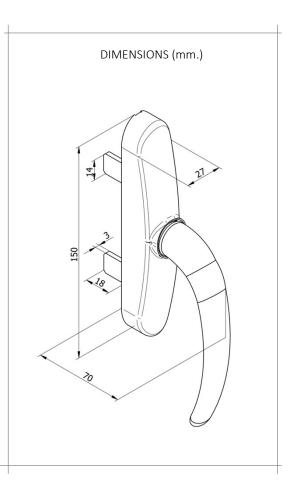






- FOR FRENCH-OPENING AND EXTERNAL OPENING DOORS AND WINDOWS..
- REVERSIBLE: EASY CHANGE OF SIDE.
- MAXIMUM RESISTANCE TO CORROSION.





TEST	STANDARD	RESULT	MATERIALS	
Resistance to corrosion	UNE-EN 1670	Grade 4	Handle Louver Frame Frame cover Basis Screw	Injected aluminium Zamak Zamak Zamak Polyamide Stainless steel
FINISHING TOUCHES AND SURFACE TREATMENTS			PACKAGING	
	SILVER GOLD BRONZE		10 units packed in a 305x170x125mm box.	



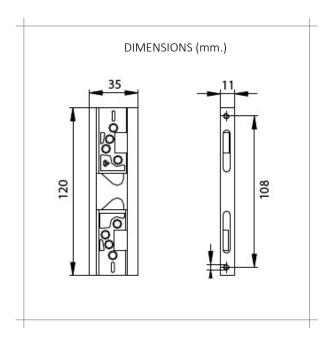
# OUTSIDE OPENING KIT SUPPLEMENTS FOR OUTSIDE OPENING ESPAGNOLETTE

6250: OUTSIDE OPENING KIT

• ADAPTATOR FOR OUTSIDE OPENING ESPAGNOLETTE WITH 14X3 MM LOUVERS. • ALUMINIUM FRAME, POLYAMIDE INSIDE, STEEL SCREWS.

6255000009: OUTSIDE OPENING KIT 6256180000: 18 MM SCREW 6256230000: 23 MM SCREW

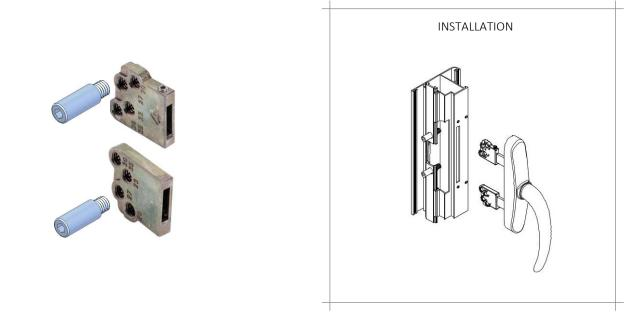




# 6255: OUTSIDE OPENING KIT

- ADAPTATOR FOR OUTSIDE OPENING ESPAGNOLETTE WITH 14X3 MM LOUVERS.
- FOR ANY PROFILE TYPE THANKS TO ITS 4 SCREW THREADS.
- ZAMAK ADAPTATOR, STEEL SCREWS, STAINLESS STEEL RETENTION SCREW.

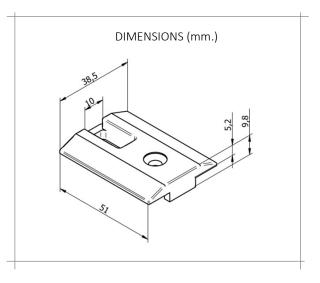
# **6255T18000:** OUTSIDE OPENING KIT WITH 18 mm SCREW. **6255T23000:** OUTSIDE OPENING KIT WITH 23 mm SCREW





# 2027 : KEEPER FOR FOLDING SYSTEMS ON OPENING FRAME PROFILE





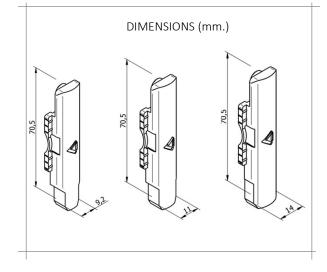
### MATERIALS

Frame Screw and nut Flange Polyamide Stainless steel Stainless steel PACKAGING

1 unit

2078/9 - LOCKING POINT 9mm. TO UPPER PROFILE AND KEEPER 2027 2078/11 - LOCKING POINT 11 mm TO 12 mm DOWN PROFILE 2078/14 - LOCKING POINT 14 mm TO 15mm BOTTOM FRAME PROFILE





### MATERIALS

Locking point

Polyamide

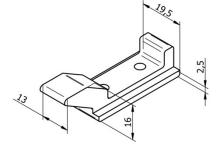
# PACKAGING

1 unit



**14000/SP00 – LOCKING KIT WITHOUT CASING** CLOSING SYSTEM FOR SLIDING SHUTTER.





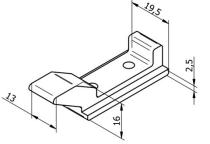
# **14000/0000 – CLOSING KIT WITHOUT LOCK** CLOSING SYSTEM FOR SLIDING SHUTTER





# FINISHING TOUCHES AND SURFACE TREATMENTS





# MATERIALS

Keepers Vis Extruded aluminium Stainless Steel

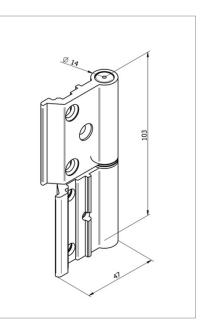
# PACKAGING

1 unit



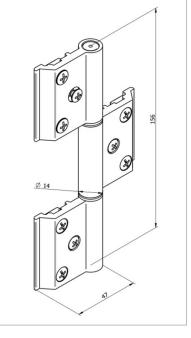
# **INDIVIDUAL HINGE FOR SHUTTERS**





# 2075 TRIPLE HINGE FOR FOLDING SYSTEMS





# MATERIALS

Louvers Flanges Sleeve Screws Extruded aluminium Zamak Polyamide Stainless Steel

### PACKAGING

2075 : 50 units packed in a 330x190x70 mm box. 2075 TRIPLE: 30 units packed in a 330x190x70 mm box.





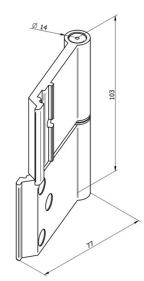
FINISHING TOUCHES AND SURFACE TREATMENTS



## 2077 LARGE HINGE

- LARGE HINGE FOR SHUTTERS.
- ALLOWS THE LEAVES TO FOLD.





# 2077 LARGE TRIPLE HINGE

- LARGE HINGE FOR SHUTTERS.
- ALLOWS THE LEAVES TO FOLD.



# MATERIALS

Louvers Flanges Sleeve Screws Extruded aluminium Zamak Polyamide Stainless Steel

# FINISHING TOUCHES AND SURFACE TREATMENTS

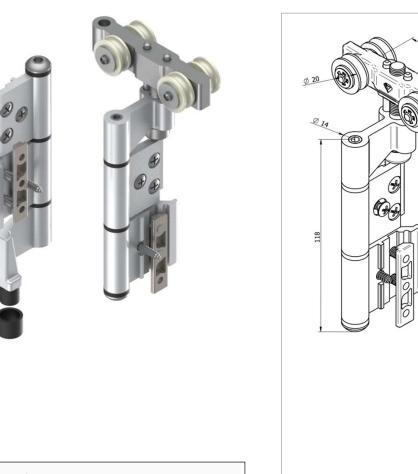


# PACKAGING

2077: 50 units packed in a 390x190x110 box 2077 TRIPLE: 30 units packed in a box



- DOUBLE HINGE SET FOR FOLDING SYSTEMS.
- VALID FOR 12 MM GUIDE AND 15 MM FIXED FRAME.
- MAXIMUM DIMENSIONS: 700X2800 MM.
- MAXIMUM LOAD : 50 KG PER LEAF.



### MATERIALS

Louvers Sleeve Screws Rollers Frame

Extruded aluminium PA6 Stainless Steel POM Zamak

# FINISHING TOUCHES AND SURFACE TREATMENTS

#### BLACK RAL SILVER







INOX

# PACKAGING

25 sets in a 380x210x190 mm box

118

Ø 11

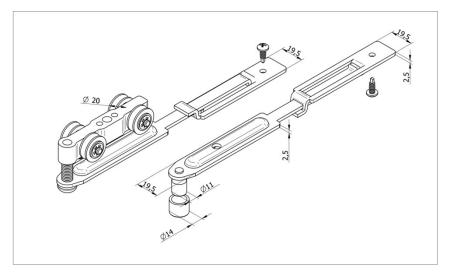
Ø 14



WHITE

- ACCESSORY FOR FOLDING SYSTEMS WITH PAIR OF LEAVES.
- MINIMUM LEAF WIDTH 500 mm.
- MAXIMUM DIMENSIONS 700x2800 mm.
- MAXIMUM WEIGHT : 40 KG PER LEAF





### MATERIALS

Frame Rollers Arm and basis Shaft and screw Extruded aluminium Polyamide Stainless Steel Stainless steel

# PACKAGING

1 unit



- $\cdot$  ACCESSORY FOR LEAF GUIDING IN SHUTTER SYSTEMS.
- · DIRECT FIXATION WITH SCREW.
- $\cdot$  GUIDES THE LEAF IN THE PIVOT OF THE 12 MM LEAF PROFILE.



MATERIALS
-----------

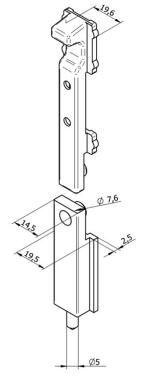
Frame	Aluminium	
Shaft	Stainless steel	
Slider	Plastic	
		/

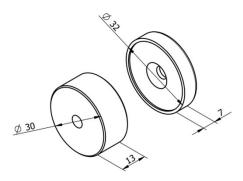
# 4020 : LEAF BLOCKER



### MATERIALS

Core Frame Cover lman Galvanized steel Galvanized Steel





# PACKAGING

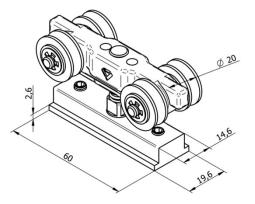
10 packed units



# 4010 - ROLLER SET

- UPPER ROLLER FOR SLIDING SHUTTERS.
- FOR EXTERNAL SWIVEL SYSTEMS.
- MAXIMUM LOAD : 40KG PER ROULETTE (80KG PER LEAF).





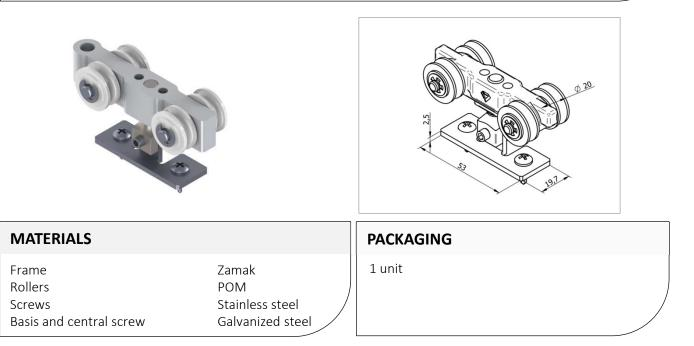
### MATERIALS

Frame Rollers Screws Basis Zamak POM Stainless steel Extruded aluminium PACKAGING

1 unit

# 4015 – REMOVABLE ROLLER SET

- UPPER ROLLER FOR SLIDING SHUTTERS.
- FOR TABLE INSTALLATION
- MAXIMUM LOAD : 40KG PER ROULETTE (80KG PER LEAF).

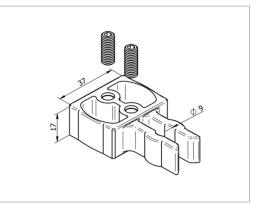




# 4010COTO00 - 4010 STOPPER SET

- MULTIFONCTIONAL ACCESSORY FOR SLIDING SHUTTER SYSTEM.
- WORKS AS A KEEPER THANKS TO THE LOCKING POINTS.
- WORKS AS A STOPPER AGAINST THE ROLLERS SO AS TO PREVENT THE LEAF FROM MOVING.
- « END OF TRAJECTORY CLIC » WITH THE LOCKING POINT 4010.





# MATERIALS

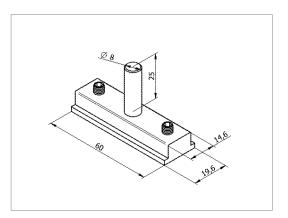
Frame Screws Polyamide PA6 Stainless steel

# PACKAGING

1 unit

4010PLEN00 - 4010 TOP HUNG COUPLING HARDWARE





# MATERIALS

Frame Shaft and screws Extruded aluminium Stainless steel

# PACKAGING

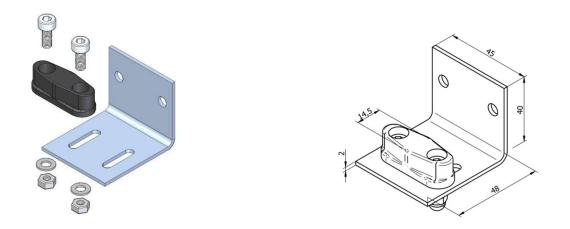
100 units in a bag



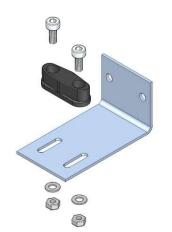
# 4012 – SUPPORT SET 22-38

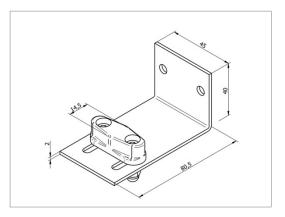
 $\cdot$  SUPPORT FOR LEAF GUIDING IN SLIDING SHUTTER SYSTEMS, WHICH REPLACES THE LOWER GUIDE

· ADJUSTABLE FROM 22 TO 38 MM.



**4012 – SUPPORT SET 53-69** · SUPPORT FOR LEAF GUIDING IN SLIDING SHUTTER SYSTEMS, WHICH REPLACES THE LOWER GUIDE · ADJUSTABLE FROM 53 TO 69 MM.





### MATERIALS

Support and screws Guide

Stainless steel (AISI-304) Polyamide (PA6)

# PACKAGING

30 support sets in a bag

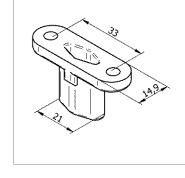


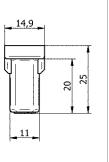
### **4013 – BOTTOM SLIDING DEVICE**

· ACCESSORY FOR LEAF GUIDING IN SLIDING SHUTTER SYSTEMS.

 $\cdot$  DIRECT FIXATION WITH A SCREW IN THE LOWER PART OF THE LEAF FOR GUIDING IN THE LOWER 12 MM RAIL.







MATERIALS

Support

Polyamide (PA6)

### PACKAGING

50 units in a bag

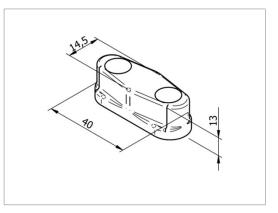
# **4014 – BOTTOM SLIDING SUPPORT**

 $\cdot$  ACCESSORY FOR LEAF GUIDING IN SLIDING SHUTTER SYSTEMS.

· DIRECT FIXATION WITH A SCREW.

 $\cdot$  GUIDES THE LEAF ACROSS THE PIVOT, 12 MM RAIL.





### MATERIALS

Support

Polyamide (PA6)

# PACKAGING

50 units in a bag



- ACCESORIOS PARA CONTRAVENTANA CORREDERA.
- CARRO, TOPE ENGANCHE Y PLETINA FIJACIÓN SE VENDEN <u>POR SEPARADO</u>, SEGÚN LAS NECESIDADES DEL CLIENTE.
- CARGA MÁXIMA: 50 KG POR CARRO (100 KG POR HOJA)
- RODAMIENTOS DE AGUJAS AUTOLUBRICADOS.
- FUNCIÓN DE ENGANCHE INTEGRADA EN CARRO.

